# **myCPD QUICK START GUIDE**



Welcome to IFST's myCPD online CPD management system!

Start by going to the IFST website: www.ifst.org/ and logging in through the Login section (right top corner) using the Username and Password provided by IFST (if you're already an IFST member you login to your account as usual)



# **myCPD QUICK START GUIDE**



#### Logging in will bring you to your Welcome screen

Institute of Food Science + Technology						Q	My IFST	Log out
Home News Events	For Organisations	Career Development	Resources	Science & Policy				
MY IFST Welcome testtest @gmail.com		est @gmail.o	com					
My Account My Details My Interests My Forum Notifications	Change m	y details			$\bigcirc$			
туСРД	First Name Known As	Toby						
	Surname Honorifics	TEST						

Once logged in, you can access myCPD by clicking on **myCPD** in the green box on the left

# **myCPD QUICK START GUIDE**

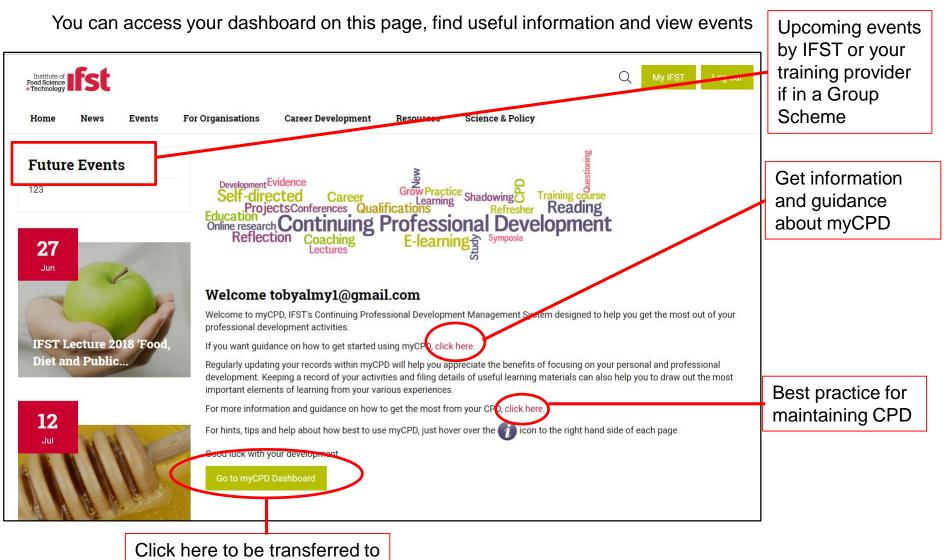


Institute of Food Science		Q My IFST Log out
Home News Events Fo	or Organisations Career Development Resources Science & Policy	
MY IFST Welcome	testtest @gmail.com	
testtest gmail.com	View Edit My results	
My Account My Details My Interests	Change my details	
My Forum Notifications	Title	
myCPD	First Name Toby	
	Known As	
	Surname TEST	
	Honorifics	

You can click here to edit account details and interests. Note: Non-members will not have access to Forums

## **WELCOME PAGE**





myCPD Dashboard

## **myDASHBOARD PAGE**

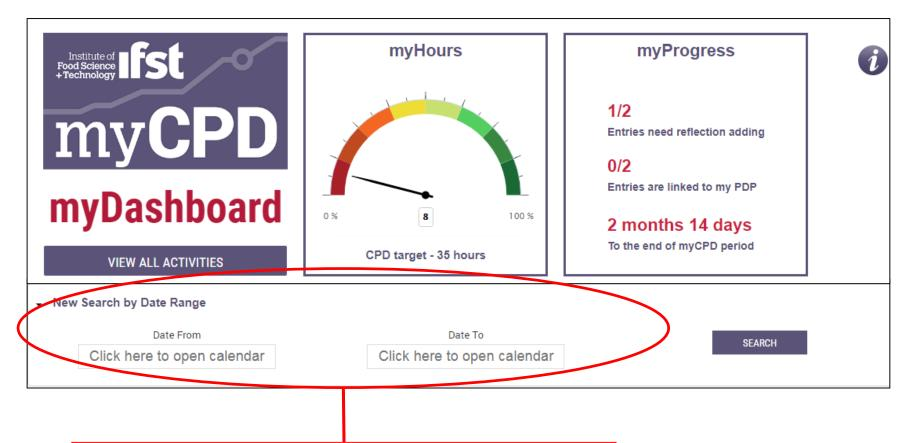


myDashboard has multiple features - as listed below Help button **mvHours myProgress** Institute of Food Science i1/2 myCPD Entries need reflection adding 0/2Entries are linked to my PDP myDashboard 0 % 8 100 % 2 months 14 days To the end or myCPD period CPD target - 35 hours **VIEW ALL ACTIVITIES** Number of activities Click on View All myHours -Time remaining which Number of Activities to access all percentage of to log and have completed learning activities logged completed hours of complete occurred entries that to date. From there you learning activities activities (based but are linked can: edit, monitor and against total hours on on a calendar pending to PDP reflection export current work target year)

## **myDASHBOARD PAGE**



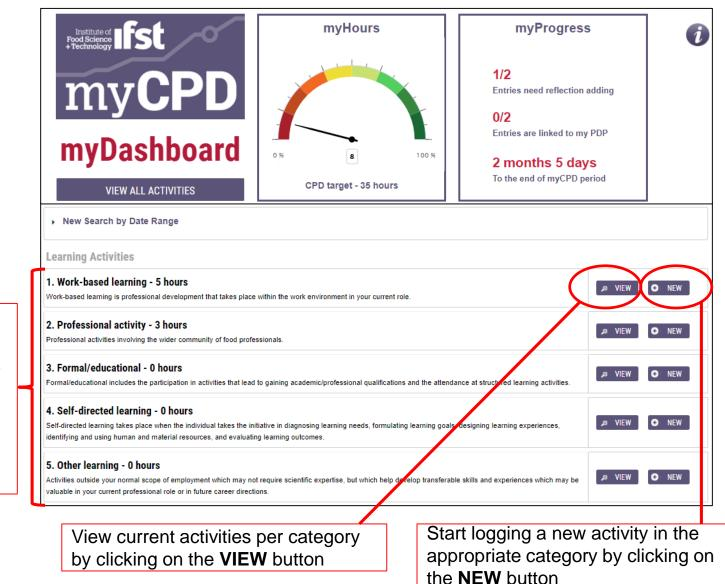
You can find your learning activities by searching date range



New Search – as the default view is the current calendar year, you can change the view by searching using a different date range (this will change myHours and myProgress details)

#### **STARTING TO RECORD CPD**

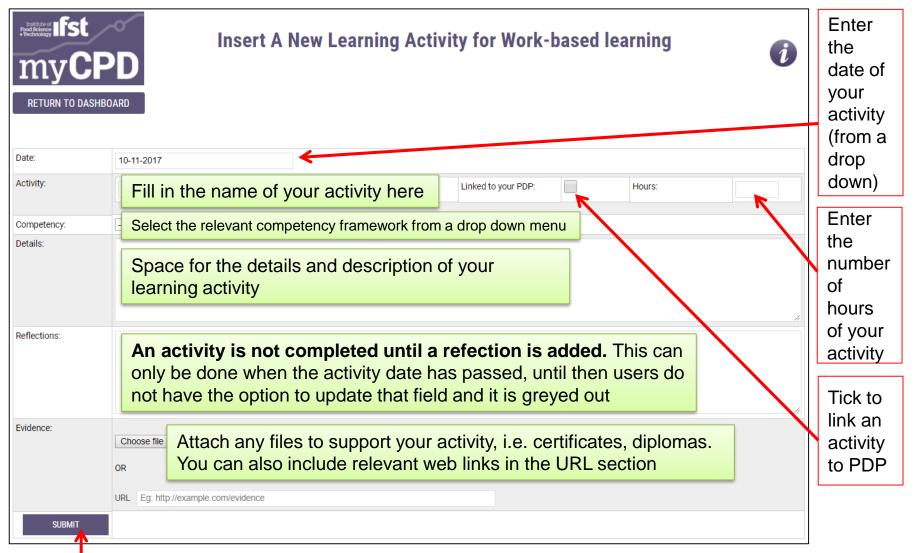




There are five categories to choose from for entering learning activities

## **STARTING TO RECORD CPD**





Always remember to **SUBMIT** your progress to ensure changes are saved.


## UPDATING A LEARING ACTIVITY



RETURN TO DASHBOARD	• NEW WORK-BASED LEARNING AC		earning Activities	i					
New Search by Date Range									
Export Report As : Copy	SV Excel PDF		Filt	er :					
Activity Category	Activity	Name 🎍	Activity Details	Action					
11/10/17 Work-based learning 5	UoR	Miss Justyna Kolowrotna	Details: This is a test record Reflection: Assessor Comment: Evidence:	Ø VIEW ✓ EDIT					
The details of your can be exported in	-	ats	Quick <b>View</b> of your activity	Click to <b>Edit</b> any details					

### Enjoy myCPD!

Remember, you can always get help on the 🕖 button



#### Good luck with your development!