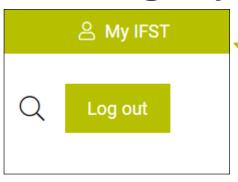


IN FOOD SCIENCE & TECHNOLOGY





Using myCPD to record your CPD





- Login to your myIFST profile: https://www.ifst.org/user/login
- 2. Click on My IFST in the top right
- 3. Your myCPD access is on the right hand side of your dashboard

8 myCPD ≈ myCPD

Access and update your continuous professional development records.



myCPD dashboard

Future Events







Welcome cpdadmin2

Welcome to myCPD, IFST's Continuing Professional Development Management System designed to help you get the most out of your professional development activities.

If you want guidance on how to get started using myCPD, click here.

Regularly updating your records within myCPD will help you appreciate the benefits of focusing on your personal and professional development. Keeping a record of your activities and filing details of useful learning materials can also help you to draw out the most important elements of learning from your various experiences.

For more information and guidance on how to get the most from your CPD, click here.

For hints, tips and help about how best to use myCPD, just hover over the 🚮 icon to the right hand side of each page.

Good luck with your development.



The welcome page gives you:

- an overview of the system and links to useful information
- it also highlights upcoming events that may be of interest

Click here to view all the activities you have added

Click here to go to your myCPD dashboard



myHours and myProgress







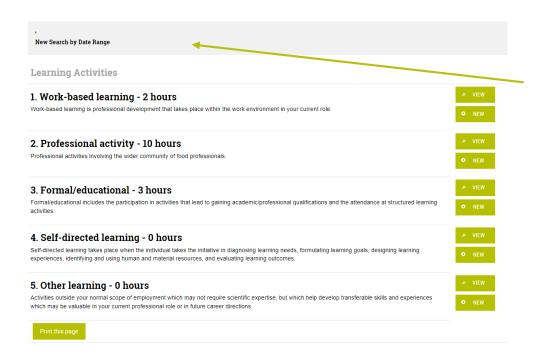
Your Dashboard provides an overview of the following:

myHours: this dial provides an overview of the CPD hours that you have recorded

myProgress: An overview of your progress for the current CPD year



Learning activity types in myCPD



Below the Dashboard, you will find:

A Search function (grey banner): this allows you to search for CPD activities you took part in over a specific period

5 x Learning Activity Types to help you manage / differentiate your learning

Showing results from "01/04/2022" to "24/05/2022"									
Export Report As	з: Сору	CSV Excel PDF					Filter : [guidance	
Activity Date Category	jory \$	Competency	Hrs;	Activity	\$ P	Name	Activity Details		Action
20/04/22 Forma	al/educational	Underpinning knowledge - Core scientific/technical knowledge	3	Food safety webinar	c	cpdadmin2@test.com	Details: Webinar on food safety regulations Reflection: Good guidance on new regulations that will come into November 2022. Learnt about procedures that we are implement so I will need to create new policies for the do some further research to ensure we are ready for th Assessor Comment: Evidence:	required to team, and	VIEW
Show									

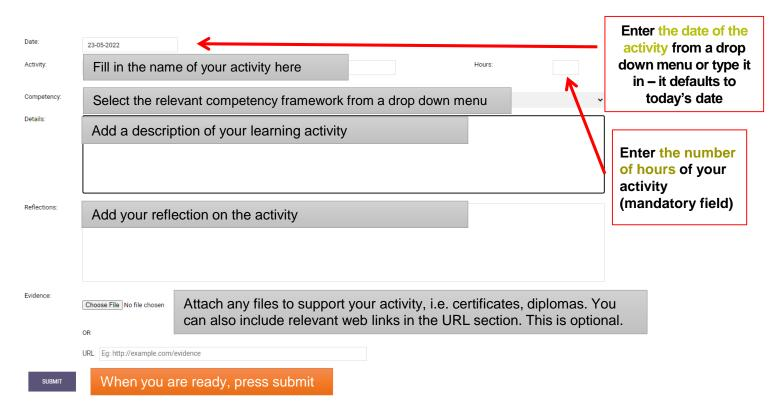
When using the **search function**, you will be presented with all the activities recorded for that period for that learning activity type.

You can then proceed to:

- View / Edit your records
- **Export** your records



Adding a new activity



CPD Requirements

Target <u>Minimum</u> Hours	Professional Registration
25 hours over registration cycle*	Registered Food Safety Practitioner (RFoodSPrac) Registered Scientist (RSci)
35 hours over registration cycle*	Chartered Scientist (CSci) Registered Food Safety Manager (RFoodSM) Registered Food Safety Principle (RFoodSP) Register of Professional Food Auditors and Mentors (RPFAM) Registered Professional Sensory Scientist (RSensSci)



^{*} If you are unsure of your registration cycle period, email: membership@ifst.org

CPD Myths

I can only use conferences/formal events for CPD
I need a certificate to show I completed the activity
I should add as much detail as possible
Everyone has the same sort of CPD activities
I can't use it as a CPD activity if I didn't learn anything new
The more activities the better
I work part-time so don't need to engage in CPD



CPD Facts

- A broad range of activities are recognised for CPD
- No certificates are required it is based on outcomes from the activity
- A few sentences is usually sufficient detail.
- Your CPD portfolio is personal to you and reflects your role, development and interests
- ✓ Some activities reinforce your existing knowledge and skills
- Your portfolio should include activities to meet the number of hours required, and in at least 3 of the learning activity categories
- If you are on a register and are professionally active, you are required to maintain CPD





Helpful tips



- Update your CPD regularly
- Don't look at CPD as a box-ticking exercise
- Reflect on the benefits of your CPD
- Take a step back and look at your current situation
- Choose CPD activities that interest you, inspire you or challenge you
- Make time for personal development
- Reflect on the everyday
- Identify and Plan
- Talk to your line manager

